

Country-Level Data for Uganda country Outcome XM-DAC-41146-UGA_D_2.2

Data as of: 21 May 2024

OUTCOME UGA_D_2.2 XM-DAC-41146-UGA_D_2.2

Vulnerable women have the capacity to mitigate and adapt to CC & DRs

OUTCOME DETAILS

SDG alignment



Impact areas

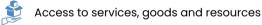


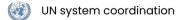
Women's economic empowerment



Women, peace and security, humanitarian action and disaster risk reduction

Organizational outputs





Policy Marker

GENDER EQUALITY

Humanitarian Scope



By 2025, Uganda's natural resources and environment are sustainably managed and protected, and people, especially the vulnerable and marginalized, have the capacity to mitigate and adapt to climate change and disaster risks.

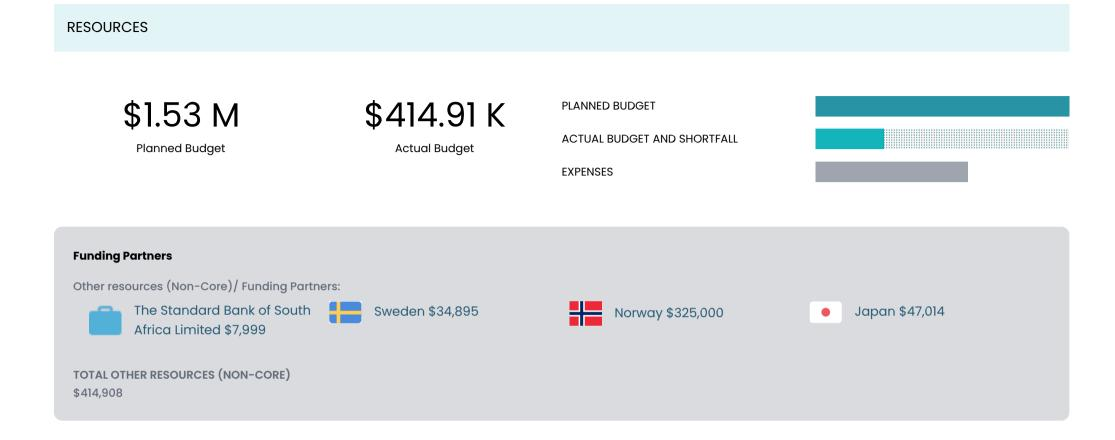
UN Partners				
	UNDP			

UNICEF

UN System Function

Capacity development and technical assistance

Support functions



			B - Baseline	M - Milestones	T - Target
OUTCOME STATEMENT	INDICATOR STATEMENT	YEAR	BMTS	REPORTED RESULT	
Vulnerable women have the capacity to mitigate and adapt to CC & DRs	UGA_D_2.2A	2022 (Baseline)	0	N/A	
	Proportion of population with access to electricity and alternative/modern cooking energy disaggregated by sex and rural/urban	2022 (Milestone)	-	48.4	
		2023 (Milestone)	-	-	
		2024 (Milestone)	-	-	
		2025 (Target)	15	-	

OUTCOME UGA_D_2.2

INDICATOR STATEMENT	YEAR	BMTS	REPORTED RESULT
SP_D_0.7.7 Number of UN entities implementing disaster risk reduction, resilience or recovery initiatives with a focus on gender equality and women's empowerment (Desk Review)	(Baseline)	-	N/A
	2022 (Milestone)	-	-
	2023 (Milestone)	-	-
	2024 (Milestone)	-	-
Complementary Indicator :	2025 (Target)	-	-

INDICATOR STATEMENT	YEAR	BMTS	REPORTED RESULT
SP_D_2.4 SDG 11.5.1 Number of people whose livelihoods were disrupted or destroyed, attributed to disasters, by sex (Not for unit reporting)	(Baseline)	-	N/A
	2022 (Milestone)	-	4500000
	2023 (Milestone)	-	-
	2024 (Milestone)	-	-
• SDG Indicator :	2025 (Target)	-	-

OUTPUT INDICATOR AND RESULTS

OUTPUT UGA_D_2.2.1

OUTCOME STATEMENT	INDICATOR STATEMENT	YEAR	BMTS	REPORTED RESULT
Enhanced capacity of institutions and communities to mitigate and adapt to	UGA_D_2.2.1A	2015 (Baseline)	150	N/A
climate change and disaster risks	imate change and disaster risks No of target community leaders sensitized on the rights of women to own or co-own land and property	2023 (Milestone)	-	-
Planned Budget:		2024 (Milestone)	-	-
\$2.37 M		2025 (Target)	-	-

Actual Budget and Shortfall: **\$1.60 M**

Shortfall: \$768.87 K



Expenses: **\$1.08 M**

INDICATOR STATEMENT	YEAR	BMTS	REPORTED RESULT
UGA_D_2.2.1B No. of women farmers supported to enhance capacity in CSA time saving assets, tools and technologies	2018 (Baseline)	0	N/A
	2023 (Milestone)	-	-
	2024 (Milestone)	-	-
	2025 (Target)	-	-

INDICATOR STATEMENT	YEAR	BMTS	REPORTED RESULT
SP_D_0.1.e	(Baseline)	-	N/A
Number of partners that have increased capacities to advance gender equality and women's empowerment through national and/or local (multi) sectoral strategies, policies and/or action plans (CO, HQ)	2022 (Milestone)	-	0
	2023 (Milestone)	-	-
	2024 (Milestone)	-	-
	2025 (Target)	-	-

INDICATOR STATEMENT	YEAR	BMTS	REPORTED RESULT
SP_D_0.2.a	(Baseline)	-	N/A
Number of partners with capacities to integrate gender equality into fiscal	2022 (Milestone)	-	0
laws/policies/standards (CO, RO, HQ)	2023 (Milestone)	-	-
	2024 (Milestone)	-	-
	2025 (Target)	-	-

OUTPUT UGA_D_2.2.2

OUTCOME STATEMENT	INDICATOR STATEMENT	YEAR	BMTS	REPORTED RESULT
Enhanced capacity of institutions and communities to mitigate and adapt to	UGA_D_2.2.2A	2015 (Baseline)	0	N/A
climate change and disaster risks		2022 (Milestone)	-	70
Planned Budget: \$2.37 M	2023 (Milestone)	-	-	
	2024 (Milestone)	-	-	
		2025 (Target)	40	-

Actual Budget and Shortfall: **\$692.22 K**

Shortfall: \$1.68 M



Expenses:

INDICATOR STATEMENT	YEAR	BMTS	REPORTED RESULT
UGA_D_2.2.2B	2015 (Baseline)	150	N/A
No. of community leaders sensitized on the rights of women to own land (dis-aggregate by category)	2023 (Milestone)	-	-
	2024 (Milestone)	-	-
	2025 (Target)	-	-

INDICATOR STATEMENT	YEAR	BMTS	REPORTED RESULT
SP_D_0.1.e	(Baseline)	-	N/A
Number of partners that have increased capacities to advance gender equality and women's empowerment through national and/or local (multi) sectoral strategies, policies and/or action plans (CO, HQ)	2022 (Milestone)	-	0
	2023 (Milestone)	-	-
	2024 (Milestone)	-	-
	2025 (Target)	-	-

INDICATOR STATEMENT	YEAR	BMTS	REPORTED RESULT
SP_D_0.4.d	(Baseline)	-	N/A
Number of women accessing information, goods, resources and/or services through	2022 (Milestone)	-	27265
UNW supported platforms and programs in humanitarian and development settings (CO,	2023 (Milestone)	-	-
HQ)	2024 (Milestone)	-	-
	2025 (Target)	-	-

OUTPUT UGA_D_2.2.3

OUTCOME STATEMENT	INDICATOR STATEMENT	YEAR	BMTS	REPORTED RESULT
Increased and equitable access to and use of modern, renewable, and affordable energy	f UGA_D_2.2.3A No of district land registry officials trained on GEWE	2015 (Baseline)	0	N/A
sources and services		2022 (Milestone)	-	1
Planned Budget: \$288.00 K		2023 (Milestone)	-	-
		2024 (Milestone)	-	-
		2025 (Target)	20	-

Actual Budget and Shortfall: **\$8.00 K**

Shortfall: \$280.00 K

INDICATOR STATEMENT	YEAR	BMTS	REPORTED RESULT
UGA_D_2.2.3B Number of rural women supported to gain access, use of clean energy for cooking with support by UN-Women	2022 (Baseline)	0	N/A
	2022 (Milestone)	5000	0
	2023 (Milestone)	-	-
	2024 (Milestone)	-	-
	2025 (Target)	-	-

INDICATOR STATEMENT	YEAR	BMTS	REPORTED RESULT
UGA_D_2.2.3C	2022 (Baseline)	0	N/A
Number of households and enterprises with access to modern, renewable, and affordable sources of energy/energy services	2022 (Milestone)	-	0
	2023 (Milestone)	-	-
	2024 (Milestone)	-	-
	2025 (Target)	5000	-

INDICATOR STATEMENT	YEAR	BMTS	REPORTED RESULT
SP_D_0.4.d	(Baseline)	-	N/A
Number of women accessing information, goods, resources and/or services through	2022 (Milestone)	-	27265
UNW supported platforms and programs in humanitarian and development settings (CO,	2023 (Milestone)	-	-
HQ)	2024 (Milestone)	-	-
	2025 (Target)	-	-

STRATEGIC NOTE OUTCOME PROGRESS NOTE

SHOWING DATA OF: 2021

Climate smart agricultural policies are gender responsive and women's land tenure security is increased.

UN Women worked with civil society to advocate for Climate smart agriculture policies and increase gender responsive and women's land tenure security. With UN Women support, more 4000 women have gained access and control over productive resources including land and are engaged in climate smart agriculture. For instance, 1,400 rural women from Bugiri district gained access and used water resources to produce fish from fish cages, harvested 132,254 Kgs of fish that fetched USD 280,150 during the reporting year. 3,000 rural women farmers in Nwoya district, northern Uganda are engaged in selected agricultural productivity enterprises and have gained access to 3000 acres of farmland to grow fast yielding variety fruits – Mangoes, Guava, Oranges and cereals – sorghum, millet and simsim. In Bugiri district, 290 women worked rotationally in production; 10 per week and earn a wage of USD 2.7 per day under the cage fish farming project. On average, revenue worth USD 73,000 is realized from the sale of fish from every 6 cages harvested.